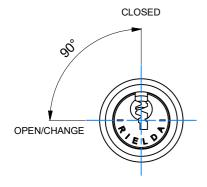


Cam locks Series 400-500 Model 410 RS1

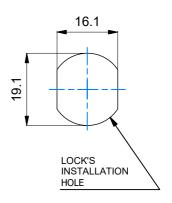
Characteristics:

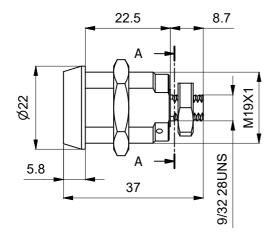
- -mechanical re-programmable lock
- -made in brass
- -external finish in nickel
- -rotation 90° counter-clockwise
- -resistant to opening with method "bumping"
- -resistant to opening with picks "picking"
- -resistant to drilling













A-A