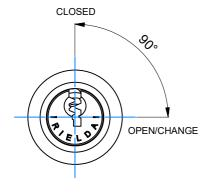


Cam locks Series 400-500 Model 425 RS1

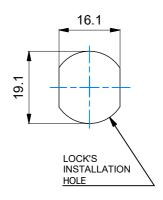
Characteristics:

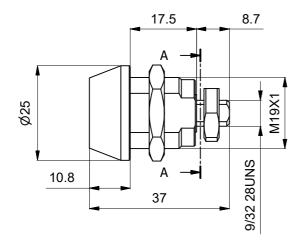
- -mechanical re-programmable lock
- -made in brass
- -external finish in nickel
- -rotation 90° clockwise
- -resistant to opening with method "bumping"
- -resistant to opening with picks "picking"
- -resistant to drilling

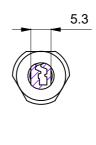












A-A